## Section 2G



## **MDF Frames**

**Door Height Assemblies** 

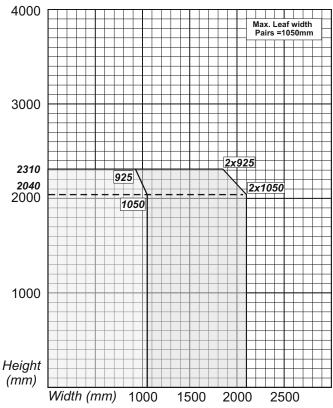
Strebord 54

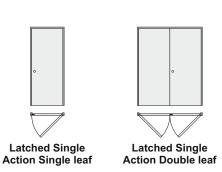
Door Core MDF Frames

FD60 - BS476 Pt.22 :1987

**LATCHED DOORSETS** 

## 2x15x4mm PVC encased Pyroplex





Configuration		Height (mm)	Width (mm)
Latched Single Action	From	2040	1050
Single Door (LSASD)	То	2310	925
Latched Single Action	From	2040	1050
Double Door (LSADD)	То	2310	925

Maximum Glazed Area See Section 6:	Single door doorset Double door doorset	0.72m <sup>2</sup>	Maximum Overpanel height	Single door doorset Double door doorset	Not Approved	
-		•				

	00kg/m³ /IDF
--	-----------------

Intumescent Seals 2x15x4mm PVC encapsulated Pyroplex

**Head:** 2No. 15x4mm exposed, separated by 10mm and fitted centrally in the leaf or frame head.

**Jambs & Overpanel:** 2No. 15x4mm exposed, separated by 10mm and centrally fitted to leaf or frame.

See Section 4 - Intumescent Seals and

Meeting edges:

Section 9 - Hardware for further information

**Square:** 2No. 15x4mm spaced 10mm apart and centrally fitted in one leaf.

Rebated: NOTAPPROVED.



2G.2

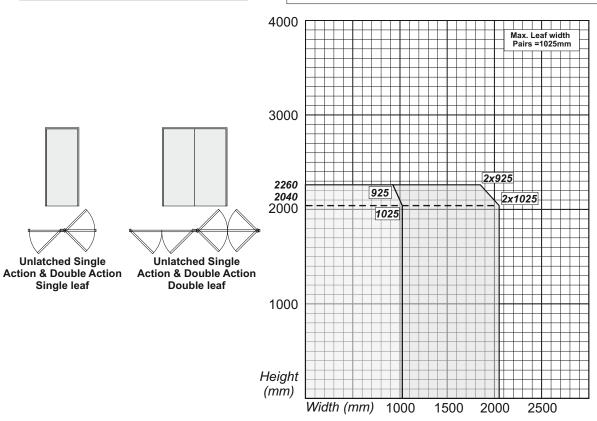
Strebord<sup>54</sup>

**Door Height Assemblies** FD60 - BS476 Pt.22:1987

**UNLATCHED DOORSETS** 

## 2x15x4mm PVC encased **Pyroplex**

**MDF Frames** 



Configuration		Height (mm)	Width (mm)
Unlatched Single Action	From	2040	1025
Single Door (ULSASD)	То	2260	925
Double Action	From	2040	1025
Single Door (DASD)	То	2260	925
Unlatched Single Action	From	2040	1025
Double Door (ULSADD)	То	2260	925
Double Action	From	2040	1025
Double Door (DADD)	То	2260	925

Maximum Glazed Area	Single door doorset	0.702	Maximum	Single door doorset	Not
Maximum Glazed Area See Section 6:	Double door doorset	0.72m	Overpanel height	Double door doorset	Approved

Frame Specification See Section 7  Single door doorset Double door doorset NOTE: Storey height doorsets with transoms are not approved with MDF frames.	Min.700kg/m³ MDF
---	---------------------

**Intumescent Seals** 2x15x4mm PVC encapsulated **Pyroplex** 

Head: 2No. 15x4mm exposed, separated by 10mm and fitted centrally in the leaf or frame head.

Jambs & Overpanel: 2No. 15x4mm exposed, separated by 10mm and centrally fitted to leaf or frame.

See Section 4 - Intumescent Seals and

Meeting edges:

Section 9 - Hardware for further information **Square:** 2No. 15x4mm spaced 10mm apart and centrally fitted in one leaf.

Rebated: NOTAPPROVED

